Goldhofer



PST/SL-E *SPLIT* WITH DRIVEN AXLES

HEAVY-DUTY MODULES (SELF-PROPELLED)

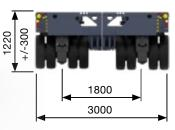
Telephone Sales Europe: +49 8331 15-341 Telephone Sales International: +49 8331 15-342 E-Mail: sales-transporttechnology@goldhofer.com

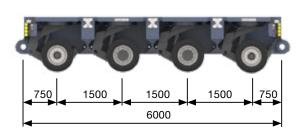
Goldhofer

				- 1
YOUR BENEFTIS	~ »	Economic delivery to the application Power reserves for unforeseeable p		
	»	Extremely high bending moment Best possible safety tolerances, extreme loads Split vehicle with driven axle lines		
	>>	Less axle lines required in operation flexibility and economical use	on for higher	
TECHNICAL	+	Twin tires	215/75 R 17.5	
FEATURES	+	Axle load	45 t at 1 km/h	A CONTRACT OF A
	+	Dead weight	18.4 t ± 135°	
	+	Electronic multiway steering Traction force per driven axle line		

ALSO AVAILABLE AS 6-AXLE





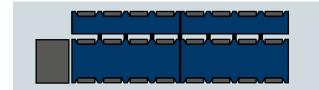







UNLIMITED COMBINATION POSSIBILITIES, MULTIPLE AREAS OF OPERATION PERFECTLY SUITED FOR COMBINATION WITH GOLDHOFER FTV 850

FURTHER APPLICATIONS





SALES

Telephone Sales Europe: +49 8331 15-341 Telephone Sales International: +49 8331 15-342 E-Mail: sales-transporttechnology@goldhofer.com

MADE FOR YOUR MISSION